Cisco 1-, 2-, and 4-Port OC-48c/STM-16c POS/RPR Shared Port Adapter

The Cisco® Interface Flexibility (I-Flex) design combines shared port adapters (SPAs) and SPA interface processors (SIPs) to help enable service prioritization for voice, video, and data services. Enterprise and service provider customers can take advantage of improved slot economics resulting from modular port adapters that are interchangeable across Cisco routing platforms. The extensible Cisco I-Flex design maximizes connectivity options and offers superior service intelligence through programmable interface processors that deliver line-rate performance. Cisco I-Flex enhances speed-to-service revenue and provides a rich set of quality of service (QoS) features for premium service delivery while effectively reducing the overall cost of ownership. This data sheet contains the specifications for the Cisco 1-, 2-, and 4-Port OC-48c/STM-16c Packet over SONET/SDH (POS) and Resilient Packet Ring (RPR) Shared Port Adapter (Cisco 1-, 2-, and 4-Port OC-48c/STM-16c POS/RPR SPA; refer to Figure 1).

Product Overview

Cisco 2-Port OC-48c/STM-16c POS/RPR SPA with SFP Optics Figure 1.

The Cisco 1-, 2-, and 4-Port OC-48c/STM-16c POS/RPR SPAs are available on high-end Cisco routing platforms and offers the benefits of network scalability with lower initial costs and easy upgrades. The SPAs continues the Cisco focus on investment protection along with consistent feature support, broad interface availability, and leading-edge technology. The SPAs allow different interfaces (POS, ATM, etc.) to be deployed on the same carrier card.

The Cisco 1-, 2-, and 4-Port OC-48c/STM-16c POS/RPR SPAs use Small Form-Factor Pluggable (SFP) interfaces. SFP modules are available in short-reach (2 km), intermediate-reach (15 km), and long-reach (80 km) optics.



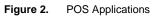


Applications

The Cisco 1-, 2-, and 4-Port OC-48c/STM-16c POS and RPR SPAs can be used in multiple applications, including:

- Access and aggregation
- WAN uplinks
- Internet peering

These SPAs feature both packet over SONET/SDH for mesh fiber networks (Figure 2) and Resilient Packet Ring for ring fiber topologies (Figure 3). These SPAs comply with the IEEE 802.17 RPR standard and also support the Spatial Reuse Protocol (SRP) for compatibility with existing Dynamic Packet Transport/Resilient Packet Ring (DPT/RPR) networks.



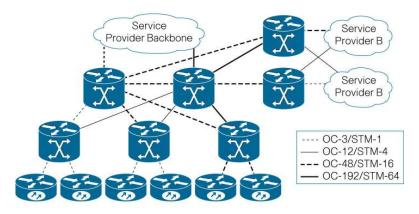
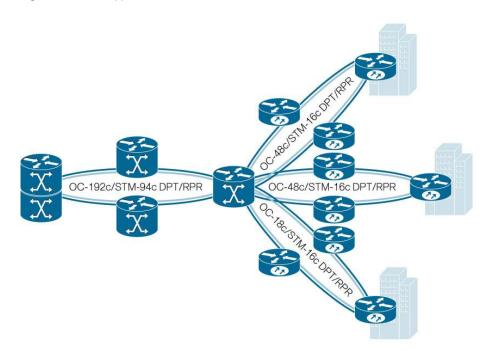


Figure 3. RPR Applications



Key Features and Benefits

The Cisco SPA/SIP portfolio offers many advantages, including:

- Industry-leading modular, flexible, intelligent interface processors
 - Unmatched flexibility, allowing a combination of interface types on the same interface processor for consistent services, independent of access technology.
 - Pioneering programmable interface processors that provide flexibility for the service diversity required in next-generation networks.
 - Innovative design that provides intelligent delivery of services without compromising on performance.
 - Increased speed-to-service revenue
 - The scalable, programmable Cisco architecture extended to 2.5 Gbps dramatically improves customer density, increasing potential revenue per platform.
 - Interface breadth (copper, channelized, POS, ATM, and Ethernet) on a modular interface processor allows service providers to more quickly roll out new services, ensuring all customers, large and small, receive consistent, secure, and guaranteed services.
 - High-density SFP interfaces are featured for high-port-count applications with reach flexibility. Future optical technology improvements can be adopted using existing SPAs.
 - Significant investment protection
 - Improved slot economics and increased density reduce capital expenditures (CapEx).
 - The ability to easily add new interfaces as they are needed facilitates a "pay-as-yougrow" business model while still offering a high-density solution.
 - SPAs are shared across multiple platforms, and can be easily moved from one to another, providing consistent feature support, accelerated product delivery, and a significant reduction in operating expenses (OpEx) through common sparing as service needs change.

Product Specifications

Table 1 lists product specifications for the Cisco 1-, 2-, and 4-Port OC-48c/STM-16c POS/RPR SPA and Table 2 lists optical specifications.

Description	Specification	
Product Compatibility	Cisco CRS-1	
	Cisco 12000 Series routers	
	Cisco XR 12000 Series routers	
	Cisco 7600 Series routers	
Port Density per SPA	1, 2, and 4 ports	
Physical Interface	OC-48c/STM-16c SFP optics module (see optical parameters below)	
	Visual status indicators (LEDs)	
	SPA status LED	
	Per port LEDs	
	Carrier/Alarm	
	 Active/Loopback 	
	 Protect (DPT/RPR mode) 	
	 Pass Through (DPT/RPR mode) 	

 Table 1.
 Product Specifications

Description	Specification			
Protocols (see table below for	High-Level Data Link Control (HDLC), RFC 2615			
RPR/SRP support info)	Point-to-Point Protocol (PPP), RFC 1662			
	Frame Relay, RFC 2427			
	IPv4/IPv6			
	IEEE 802.17 – Resilient Packet Ring (RPR)			
	IETF 2892 – Spatial Reuse Protocol (SRP)			
Features and Functions	Synchronization			
	 Local (internal) or loop timed (recovered from network) 			
	 Stratum 3 clock accuracy (± 4.6 ppm) over full operating temperature 			
	Pointer activity monitoring			
	Local (diagnostic) and line (network) loopback			
	Section DCC (SDCC) – Platform-dependent feature			
	Payload mapping			
	 1 + X⁴3 self-synchronous scrambler 			
	SONET/SDH compliance			
	 Telecordia (Bellcore) GR-253-CORE (as applicable) 			
	• ANSI T1.105, T1.231			
	 ITU-T G.707, G.957, G.825 (as applicable) 			
	Supported SONET/SDH alarm and signal events			
	 Signal Failure Bit Error Rate (SF-BER) 			
	 Signal Degrade Bit Error Rate (SD-BER) 			
	 Signal Label Payload Construction (C2) 			
	Path Trace Byte (J1)			
	Section			
	 Loss of Signal (LOS) 			
	 Loss of Frame (LOF) 			
	• Error Counts for B1			
	 Threshold Crossing Alarms (TCA) for B1 			
	• Line			
	 Line Alarm Indication Signal (LAIS) 			
	 Line Remote Defect Indication (LRDI) 			
	 Line Remote Error Indication (LREI) 			
	 Error Counts for B2 			
	 Threshold Crossing Alarms (TCA) for B2 			
	Path			
	 Path Alarm Indication Signal (PAIS) 			
	 Path Remote Defect Indication (PRDI) 			
	 Path Remote Error Indication (PREI) 			
	 Error Counts for B3 			
	 Threshold Crossing Alarms (TCA) for B3 			
	 Loss of Pointer (LOP) 			
	 Positive Stuffing Event (PSE) 			
	 Negative Stuffing Event (NSE) 			
	 Path Unequipped Indication Signal (PUNEQ) 			
	 Path Payload Mismatch Indication Signal (PPLM) 			
Network Management	RFC 2558 MIB (SONET/SDH) Simple Network Management Protocol (SNMP)			
Reliability and Availability	Online insertion and removal (OIR)			
	Field-replaceable SFP optical modules			
	1+1 SONET Automatic Protection Switching (APS) and SDH Linear Multiplexer Section			
	Protection (MSP) protocols			
	Single SPA software reset			
Physical Specifications	Weight: 0.75 lbs (0.34 kg)			
	Height: 0.8 inches (2.03 cm)			
	Width: 6.75 inches (17.15 cm)			
	Depth: 7.28 inches (18.49 cm)			

Description	Specification
Power	18 Watts maximum (4-port)
	15.5 Watts maximum (1-, 2-, and 4-Port)
	12 Watts maximum (1-port)
Environmental Specificatio	ns Operating temperature: 41° to 104°F (5° to 40°C)
	Storage temperature: -38° to 150°F (-40° to 70°C)
	Operating humidity: 5 to 85% relative humidity
	Storage humidity: 5 to 95% relative humidity
Compliance and Agency	Safety
Approvals	UL 60950
	CSA 22.2-No.60950
	EN60950
	IEC 60950 CB Scheme
	ACA TS001
	AS/NZS 3260
	EN60825\IEC60825 laser safety (SR, IR-Class 1) (VSR-Class 1M)1
	21CFR1040 –FDA Code of Federal Regulations (USA) laser safety (SR, IR-Class 1) (VS Class 1M)1
	EMC
	FCC Part 15 (CFR 47)
	ICES 003
	EN55022
	CISPR 22
	AS/NZ 3548
	VCCI
	EN55024
	EN50082-1
	EN61000-6-1
	EN61000-3-2
	EN61000-3-3
	Network Equipment Building System (NEBS)
	This product is designed to meet the following requirements (official qualification may be progress):
	SR-3580 – NEBS: criteria levels (Level 3 compliant)
	GR-63-Core – NEBS: physical protection
	GR-1089-Core – NEBS: EMC and safety
	European Telecommunications Standard Institute (ETSI)
	EN300 386/EN300 386-2 Class B
	ETS 300 019 Storage Class 1.1
	ETS 300 019 Transportation Class 2.3
	ETS 300 019 Stationary Use Class 3.1

ity
i

SPA Variant	Mode	Cisco 12000	Cisco XR12000	Cisco CRS-1	Cisco 7600
SPA-	POS	12.0(32)SY	SPA not yet supported	SPA not yet supported	12.2(33)SRA
1XOC48POS/RPR	SRP	TBD			TBD
	802.17	TBD			TBD
SPA- 2XOC48POS/RPR	POS	12.0(31)S2	XR3.3	XR3.4	12.2(33)SRA
	SRP	12.0(32)SY	TBD	TBD	TBD
	802.17	TBD	TBD	TBD	TBD
SPA- 4XOC48POS/RPR	POS	SPA not yet supported	SPA not yet supported	XR3.4	12.2(33)SRA
	SRP			TBD	TBD
	802.17			TBD	TBD

Note: The OC48 SPAs support tri-mode operation as POS, DPT or 802.17 RPR protocol interfaces. POS mode is provided by all platforms on which the SPA is supported. Additional

software support is needed to enable operation in DPT or 802.17 RPR modes. The table above shows the earliest release of support for each SPA on the platform and does not show detail with respect to the SIPs on which the SPA is supported. This datasheet will be updated as support is added, but customers are encouraged to check with their Cisco Representative to get the most up-to-date information on SIP/SPA compatibility.

OC-48c/STM-16c Transceiver Type	Transmit Power	Maximum Power to Receiver, dBm	Receiver Sensitivity, dBm	Power Budget, dB	Receiver Operating Wavelength	Nominal Distance Between Stations
Single-mode short- reach (SR)	–10 dBm min. to –3 dBm max, at 1310 nm	-3	-18	7	1290 to 1565 nm	Up to 1.2 miles (2 km)
Single-mode intermediate-reach (IR-1)	–5 dBm min. to 0 dBm max. at 1310 nm	-5	-18	12	1290 to 1565 nm	Up to 9 miles (15 km)
Single-mode long- reach (LR-2)	-2 dBm min. to 3 dBm max. at 1550 nm	-9	-28	24	1290 to 1565 nm	Up to 50 miles (80 km)

Table 3. Optical Specifications: Small Form-Factor Pluggable

Ordering Information

To place an order, visit the <u>Cisco Ordering Home Page</u>. Table 3 lists ordering information for the Cisco 1-, 2-, and 4-Port OC-48c/STM-16c POS/RPR SPA.

Table 4.Ordering Information

Product Description	Part Number
1 port OC48c/STM-16c POS/RPR Shared Port Adapter	SPA-1XOC48POS/RPR
1-, 2-, and 4-Port OC-48c/STM-16c POS/RPR Shared Port Adapter	SPA-2XOC48POS/RPR
4 port OC48c/STM-16c POS/RPR Shared Port Adapter	SPA-4XOC48POS/RPR
Single-Mode, Short-Reach (SR) SFP Module	SFP-OC48-SR
Single-Mode, Intermediate-Reach (IR) SFP Module	SFP-OC48-IR1
Single-Mode, Long-Reach (LR-2) SFP Module	SFP-OC48-LR2

Service and Support

Cisco offers a wide range of services programs to accelerate customer success. These innovative services programs are delivered through a unique combination of people, processes, tools, and partners, resulting in high levels of customer satisfaction. Cisco services help you to protect your network investment, optimize network operations, and prepare the network for new applications to extend network intelligence and the power of your business. For more information about Cisco Services, see <u>Cisco Technical Support Services</u> or <u>Cisco Advanced Services</u>.

For More Information

For more information about the Cisco SPA/SIP portfolio, visit <u>http://www.cisco.com/go/spa</u> or contact your local account representative.



Americas Headquarters Cisco Systems, Inc. 170 West Tasman Drive San Jose, CA 95134-1706 USA www.cisco.com Tei: 408 526-4000

Tel: 408 526-4000 800 553-NETS (6387) Fax: 408 527-0883 Asia Pacific Headquarters Cisco Systems, Inc. 168 Robinson Road #28-01 Capital Tower Singapore 068912 www.cisco.com Tel: +65 6317 7779 Fax: +65 6317 7799 Europe Headquarters Cisco Systems International BV Haarlerbergweg 13-19 1101 CH Amsterdam The Netherlands www-europe.cisco.com Tei:+3108000200791 Tei:+3108000200791

Cisco has more than 200 offices worldwide. Addresses, phone numbers, and fax numbers are listed on the Cisco Website at www.cisco.com/go/offices.

©2007 Cisco Systems, Inc. All rights reserved. CCVP, the Cisco logo, and the Cisco Square Bridge logo are trademarks of Cisco Systems, Inc.; Changing the Way We Work, Live, Play, and Learn is a service mark of Cisco Systems, Inc.; and Access Registrar, Aironet, BPX, Catalyst, CCDA, CCDP, CCIP, CCNA, CCNP, CCSP, Cisco, the Cisco Certified Internetwork Expert logo, Cisco IOS, Cisco Press, Cisco Systems, Capital, the Cisco Systems, Inc.; and Access Registrar, Aironet, BPX, Catalyst, CCDA, CCDP, CCIP, CCNA, CCNP, CCSP, Cisco, the Cisco Certified Internetwork Expert logo, Cisco IOS, Cisco Press, Cisco Systems, Cisco Cisco Unity, Enterprise/Solver, EtherChannel, EtherSwitch, Fast Step, Follow Me Browsing, FormShare, GigaDrive, HomeLink, Internet Quotient, IOS, iPhone, IP/TV, iQ Expertise, the Cisco Certified Internetwork Registrar, Packet, PIX, ProConnect, RateMUX, ScriptShare, SideCast, SMARTnet, StackWise, The Fastest Way to Increase Your Internet Quotient, and TransPath are registered trademarks of Cisco Systems, Inc. and/or its affiliates in the United States and certain other countries.

All other trademarks mentioned in this document or Website are the property of their respective owners. The use of the word partner does not imply a partnership relationship between Cisco and any other company. (0704R)

Printed in USA

C78-363546-06 04/07