

VARRANT

NBD^{1 3-y}

The NETGEAR ProSafe 10 Gigabit Stackable Managed Switch, XSM7224S, allows for a flexible top-of-rack infrastructure. All 24 ports of 10 Gigabit SFP+ interfaces are Gigabit/10 Gigabit capable and deliver wired speed performance with ultra low latency. Four shared 10GBase-T interfaces broaden 10 Gigabit connectivity with auto-sensing RJ45. Local/distant stacking provides versatile 10 Gigabit deployment possibilities, such as Distributed (LACP) Aggregation for virtualized servers and storage.

Enterprise-class L2+

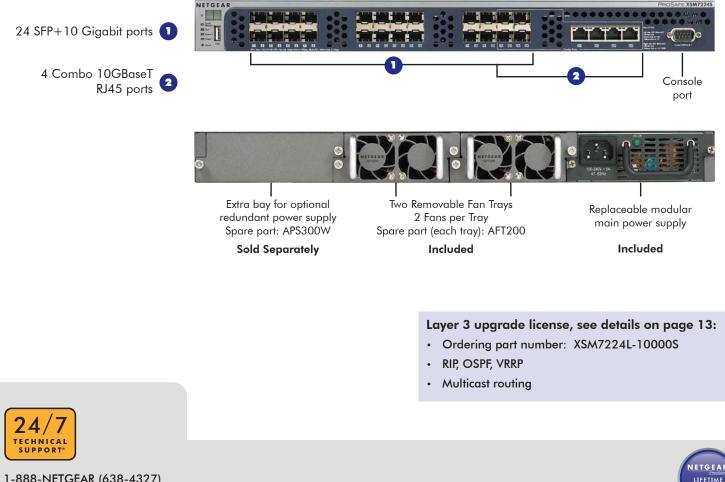
Combining superior resiliency, enterprise-class security, and non-blocking performance, the XSM7224S offers a full set of Layer 2 management features, as well as Layer 2 + (Layer 3 lite) with unsurpassed affordability. Together with VLAN routing, voice-class prioritization, and chassis-like stacking, the XSM7224S can be deployed as a data center top-of-rack switch, or closer to the core of small and medium businesses' growing networks, as a distribution layer 10 Gigabit Ethernet aggregation switch.

L3 Scalability

The Layer 3 upgrade license XSM7224L unlocks the IPv4/IPv6 dynamic routing capabilities of the XSM7224S. Purposely built for enterprise networks and core/aggregation layers of SMB networks, an L3 upgraded XSM7224S provides advanced routing protocols such as OSPF, VRRP, and multicast for converged applications.

Data Center Availability

The NETGEAR 10 Gigabit Stackable Managed Switch, XSM7224S comes with a removable power module for the main power supply with a second internal redundant power supply available as an option. Two removable fan trays increase the availability of the system, providing front-to-back cooling airflow for best compatibility with data center hot aisle/cold aisle airflow patterns. Like all NETGEAR ProSafe Managed Switches, the XSM7224S is backed by the NETGEAR ProSafe Lifetime Warranty.



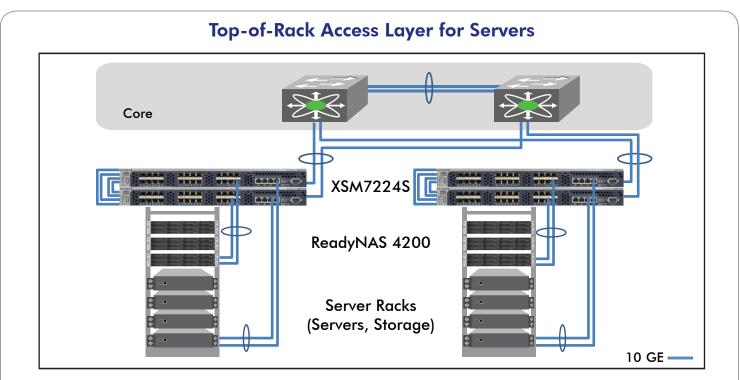
1-888-NETGEAR (638-4327) Email: info@NETGEAR.com

Features at a Glance

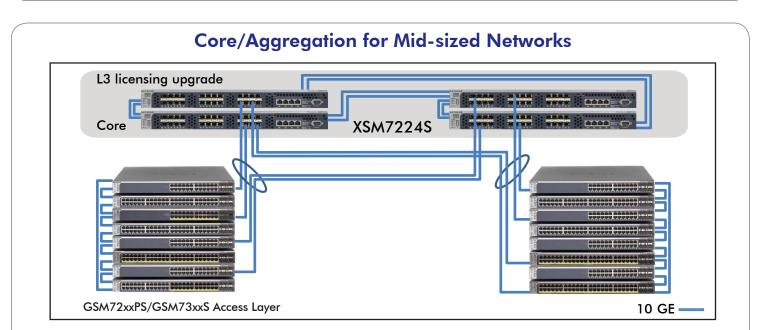


Hardware Main Features	Benefits
24-port 10Gigabit SFP+	10 Gigabit wire-speed performance for aggregation applications
Compatible with 1000 speeds	Ultra low latency for top-of-rack applications
	Connect any Gigabit Ethernet (1000BaseT, 1000SX/LX) or 10 Gigabit Ethernet (10GBaseX) equipment with an array of SFP modules
4 shared 10GBaseT RJ45 interfaces	100/1000/10GBaseT auto-sensing flexibility
	10 Gigabit up to 100 m with Category 6A or better cables
	 Legacy Category 6 cables allow up to 50 m 10GBaseT distances (30 m worst-case crosstalk within a cable bundle)
Physical stacking up to 4 switches	Chassis-like unique GUI /CLI
	Dual-ring resilient topology with 4 ports per switch
	Any of the 24 ports are stack-capable for added flexibility
	High speed 10 x 8 = 80 GE overall stacking performance
	Single IP address management
	Hot-swappable, automatic unit replacement
	Server-to-switch distributed redundant trunking across the stack for active-active server teaming connections
	Any-to-one port mirroring
Redundant hot-swappable power supplies	Data center class availability
Replaceable fan trays	APS300W optional redundant power supply (hot-swap)
Front-to-back cooling airflow	AFT200 spare fan tray (hot-swap)
Software Main Features	Benefits
Layer 2 (IPv4 / IPv6 switching)	Unsurpassed affordability for VLAN / subnet routing
Layer 2+ (Layer 3 lite - IPv4 routing)	
Multiple STP, 802.3ad LACP, redundant power supply	Enhanced resiliency for highly available networks
Fabric 480 Gbps	Improved architecture for data center server access layer
Performance 357 Mpps Latency (10 Gigabit) <1.59 μs	Non-blocking performance for critical top-of-rack applications
Packet buffer memory 16 Mb	High-speed and high-capacity solution for virtualization
	Extended buffering for maximum iSCSI /NFS scalability
NETGEAR ProSafe Control Center GUI	Same easy management as all other FSM72/GSM72/GSM73xx
Industry standard CLI	Reduced operational expense
IPv4/IPv6 L2, L3, L4 ACL (access control lists)	Enterprise-class security
	Network protection based on user profile
	Network protection based on trusted application
IPv4/IPv6 L2, L3, L4 QoS (8 priority queues, DiffServ)	Voice-class prioritization
	Traffic prioritization based on user profile or application
	More queues for VoIP, video & critical applications
IGMP snooping v2,v3	Easier multicast for IP surveillance, IPTV
IGMP proxy, IGMP querier	Multicast traffic reaches only the interested receivers, even without a dedicated external multicast router
32 K MAC – 1 K VLANs – 2 K multicast addresses	
64 trunks 8-port each – DHCP server/relay 64 IP routes – 128 IP interfaces	Deployable at enterprise edge, remote branch offices or closer to the core of SMB networks
L3 License Upgrade Features	Benefits
Layer 3 - IPv4 (RIPv1/v2, OSPFv1/v2, VRRP)	Advanced routing capabilities for core/aggregation layers
Layer 3 - IPv6 (OSPFv3)	Ideal for IPv4 / IPv6 transitioning networks
Multicast routing - IPv4/IPv6	Advanced routing of multicast streams (PIM, sparse, dense)
Multicast L2 - IPv6 (MLD)	Simplify large IPTV & video deployments

Target Applications



With virtualization, servers and network storage devices need high-performance connectivity, low latency and network redundancy. The XSM7224S simplifies and lowers the cost of typical top-of-rack architecture. In this configuration, two stacked switches per rack connect up to 21 servers/storage units in a server-to-switch distributed redundant trunking mode. The hardware-stacking dual-ring topology provides one unique CLI/GUI platform, simple management, network and servers/storage perfect resiliency, as well as intelligent load balancing. All servers can set up their NIC with active-active teaming across the stack, allowing distributed LACP for better performance.



XSM7224S offers enterprise-class aggregation layer for medium-sized enterprise networks and even core capability for two-tiered typical SMB networks. 1000BT/SX/LX are supported by each SFP+ port for more flexibility with non 10 Gigabit legacy equipments. With the Layer 3 license upgrade, the XSM7224S is optimized for Layer 2/Layer 3 core switching. In this configuration, 4 stacked XSM7224S switches authorize high performance distributed trunks and management is simplified. Each stack acts as a single routing switch, with only one GUI/CLI and multiple distributed link aggregations. Spanning Tree is no longer required for network resiliency. Distributed Link Aggregation (LACP) provides intelligent load balancing across the network – from the edge to the core.

NETGEAR Hardware Stacking

Local and Distant Stack Topology

Local Stack Topology

When switches are deployed in the same rack they can use either:

- SFP+ Direct Attach cables and SFP+ ports
- CAT6A RJ45 cables and combo 10GBaseT ports

Four ports per switch are preferred for stacking and all 24 ports are stack-capable.

Each ring speed is 20 Gbps half duplex (40 Gbps full duplex).


Dual ring overall speed is 40 Gbps half duplex (80 Gbps full duplex).

AXC761 1 m Direct Attach SFP+ Cable

• Two cables per switch in the stack

Or Cat6A RJ45 patch cables

- Two cables per switch in the stack
- For use with built-in 10GbaseT ports



Distant Stack Topology

When switches are deployed in several locations, SFP+ optics (AXM761 or AXM762 or AXM763) and fiber are used for this hardware dual-ring topology, providing highest resiliency and intelligent load balancing.

Each ring speed is 20 Gbps half duplex (40 Gbps full duplex).

Dual ring overall speed is 40 Gbps half duplex (80 Gbps full duplex).

Local and Distant Stack can be combined for maximum flexibility, using Direct Attach SFP+ or CAT6A copper cables and AXM761/ AXM762/AXM763 SFP+ optics.



 Four SFP+ modules per switch are recommended for full 80 Gbps bandwidth and complete redundancy

NETGEAR Hardware Stacking

Features	Benefits
Single IP address management	Stack up to 4 switches as a single "chassis" logical unit
	One GUI and one CLI managing the whole stack
	The stack acts as a single switch in the network
	• The other switches in the network also see the stack as a single switch
	• Growth is easy, adding a switch to the stack is as simple as connecting the new unit to the stack (configuration is instantly updated)
Bi-directional architecture	Higher stacking throughput capacity with lower latency and jitter for VoIP and video traffic
4 ports per switch	• Each switch in the stack understands the shortest path to forward traffic, bi-directionally both up and down
80 Gigabit local stacking capacity 80 Gigabit distant stacking capacity	 Vertical/local stacking and horizontal/distant stacking can be mixed for convenient 10 Gigabit deployments (core, distribution layer, top-of-rack)
Stack fast resiliency Automatic unit replacement (AUR)	• Dual-ring architecture ensures that if a switch fails within the stack all the other switches can still communicate with one another
	• If the stack master fails, the secondary stack master takes over in less than 2 seconds for minimum packet loss
	Adding a new switch to the stack or replacing a failed unit requires no service interruption, the configuration file is automatically pushed by the stack
Distributed LACP across the stack	Increased performance with distributed trunks
	• Greater redundancy as several switches within the trunk (up to 8 ports per trunk – 64 trunks are allowed)
	• Server-to-switch distributed redundant trunking across the stack for active-active server teaming connections
Many-to-one port mirroring across the stack	More flexibility for device troubleshooting
	• As for a chassis, port mirroring is available from every port to every port across the stack
VLANs automatic propagation across the stack	• As for a chassis, VLAN port tagging or private groups are available everywhere across the stack as for a dingle switch (unit 1, port 2; unit 2, port 3, etc.)
	No configuration required for the VLAN propagation between the switches

Associated Modules and Optics

SFPs (optics)

AXM761 ProSafe 10GBase-SR SFP+ LC GBIC	 10 Gigabit Ethernet "short-reach" fiber connectivity LC duplex connector Fits into any 10 GE SFP+ interface (front) Drives 10 Gigabit Ethernet up to 300 m distances with 50/125µm laser-optimized OM3 multimode fiber cables Drives 10 Gigabit Ethernet up to 33 m distances with 62.5/125µm OM1 multimode fiber cables 5-year Warranty Ordering part number: AXM761-10000S
AXM762 ProSafe 10GBase-LR SFP+ LC GBIC	 10 Gigabit Ethernet "long-reach" fiber connectivity LC duplex connector Fits into any 10 GE SFP+ interface (front) Drives 10 Gigabit Ethernet up to 10 km distances with 9/125µm SMF single mode fiber cables 5-year Warranty Ordering part number: AXM762-10000S
AXM763 ProSafe 10GBase-LRM SFP+ LC GBIC	 10 Gigabit Ethernet LRM "long reach multimode" fiber connectivity (802.3aq standard) LC duplex connector Fits into any 10 GE SFP+ interface (front) Drives 10 Gigabit Ethernet up to 220 m distances with legacy 62.5/125µm OM1 multimode fiber cables Drives 10 Gigabit Ethernet up to 260 m distances with 50/125µm laser-optimized OM3 multimode fiber cables 5-year warranty Ordering part number: AXM763-10000S
AGM731F ProSafe 1000Base-SX SFP LC GBIC	 Gigabit Ethernet "short-reach" fiber connectivity LC duplex connector Fits into any 10 GE SFP+ interface (front) Drives Gigabit Ethernet up to 550 m distances with 50/125µm laser-optimized OM3 multimode fiber cables Drives Gigabit Ethernet up to 275 m distances with 62.5/125µm OM1 multimode fiber cables 5-year Warranty Ordering part number: AGM731F
AGM732F ProSafe 1000Base-LX SFP LC GBIC	 Gigabit Ethernet "long-reach" fiber connectivity LC duplex connector Fits into any 10 GE SFP+ interface (front) Drives Gigabit Ethernet up to 10 km distances with 9/125µm SMF single mode fiber cables Drives Gigabit Ethernet up to 550 m distances with 62.5/125µm OM1 or 50/125µm OM3 multimode fiber cables 5-year Warranty Ordering part number: AGM732F

- 6 -

Associated Modules and Optics

AGM734 ProSafe 1000Base-T SFP RJ45 GBIC	 Gigabit Ethernet RJ45 copper connectivity RJ45 connector Fits into any 10 GE SFP+ interface (front) Drives Gigabit Ethernet up to 100 m distances with CAT5E / CAT6 or better cables Supports only 1000BaseT mode, no 10BaseT/100BaseT auto-sensing 5-year Warranty Ordering part number: AGM734-10000S
AXC753 ProSafe 3m Direct Attach SFP+ to XFP	 SFP+ to XFP Direct Attach Cable Direct Attach copper cable (10GSFP+Cu) SFP+ connector on one side XFP connector on the other side Fits into any 10 GE SFP+ interface (front) XFP connector fits into any 10 GE XFP interface such as XCM8808X (Chassis Switch) Drives 10 Gigabit Ethernet (3 m distance) 5-year Warranty Ordering part number: AXC753-10000S
AXC761 ProSafe 1m Direct Attach SFP+ Cable	 Im SFP+ Direct Attach Cable Direct Attach SFP+ copper cable (10GSFP+Cu) SFP+ connector on both sides Fits into any 10 GE SFP+ interface (front) Drives 10 Gigabit Ethernet (1 m distance) 5-year Warranty Ordering part number: AXC761-10000S
AXC763 ProSafe 3m Direct Attach SFP+ Cable	 3m SFP+ Direct Attach Cable Direct Attach SFP+ copper cable (10GSFP+Cu) SFP+ connector on both sides Fits into any 10 GE SFP+ interface (front) Drives 10 Gigabit Ethernet (3 m distance) 5-year Warranty Ordering part number: AXC763-10000S
APS300W ProSafe Auxiliary Power Supply	Optional Redundant Power Supply Provides a second redundant power supply Fits into the second power supply bay Hot-swappable 5-year Warranty Ordering part number: APS300W-10000S
AFT200 ProSafe Auxiliary Fan Tray	 Spare Modular Fan Tray Provides a replaceable fan tray AFT200 contains only one fan tray with two fans Two fan trays are required for the switch 5-year Warranty Ordering part number: AFT200-10000S

TECHNICAL SPECIFICATIONS	
Physical Interfaces	Front • 24 x 10 Gigabit SFP+ ports • All SFP+ ports support 1000 Mbps/10 GE speed • 4 shared RJ45 auto-sensing 10GBaseT ports • All RJ45 ports support 100 Mbps/1000 Mbps/10 GE speed • USB port (config/firmware files storage) • Serial RS-232 port for console Total • 24 x 10 Gigabit ports
Processor/Memory	 Multi-core processor: Cavium CN5230-750 @ 750 MHz (four cores) System runtime memory: 512 MB (DDR2 SDRAM) Bootram: 32-bit 8 MB flash Packet buffer memory: 16 Mb per switch Code storage (flash): 128 MB
Hardware Stacking	 Stack height: 4 switches 4 ports used per switch All 24-port are stack-capable Shared RJ45 10GBaseT ports are also stack-capable Local stacking (copper) and distant stacking (fiber) possible mix and match Stacking performance: 80 Gbps (full duplex)
Performance Summary	 Switching fabric: 480 Gbps Throughput: 357 Mpps Forwarding mode: Store and Forward Latency (64-byte frames, 1 Gbps): <4.1µs Latency (64-byte frames, 10 Gbps): <1.59 µs Addressing: 48-bit MAC address Address database size: 32,000 MAC addresses Number of VLANs: 1,024 (IEEE® 802.1Q) Number of multicast groups filtered (L2): 1K Number of trunks: 64 trunks, 8-port per trunk Number of AcLs: 100 ACLs and 16,384 rules (supporting both ingress and egress ACL) ARP table: 6,144 Number of static routes: 64 Number of IP interfaces: 128 Number of Spanning Tree: 32 Jumbo frame support: up to 9 K packet size Acoustic noise (ANSI-S10.12): 44 dB @ 25° C ambient temperature Heat dissipation: 666.42 Btu/hr Mean time between failures (MTBF): 180,178 hours (~20.5 years) @ 25° C and 68,419 hours (~ 7.8 years) @ 55° C ambient temperature
L3 Services – Routing	 L2+ static routing (subnets, VLANs) 64 static IP routes 128 IP interfaces IP Source Guard
L3 Services - DHCP	 DHCP server (1,024 clients) DHCP L2 relay DHCP Snooping (32K bindings)
L3 Services - Multicast	• IGMP querier
L2 Services – Switching	MAC address table: 32,000 ARP cache size: 6,144 Proxy ARP Dynamic ARP Inspection

	XSM7224S
L2 Services – VLANs	 IEEE 802.1Q static VLAN (up to 1,024 VLANs) IEEE 802.1v Protocol VLAN Port-based VLAN MAC-based VLAN MAC-based VLAN IP subnet-based VLAN Protocol-based VLAN Voice VLAN (based on IP phones OUIs) Guest VLAN with IEEE 802.1x Auto-VLAN assignment via RADIUS IEEE 802.1 Q-in-Q (Double-VLAN tagging) GARP with GVRP/GMRP (automatic registration for membership in VLANs or in multicast groups) Private groups
L2 Services - Availability	 IEEE 802.3ad Link Aggregation (Static or LACP) up to 64 trunks per stack and up to 8 ports per trunk 802.1AX-2008 User selectable LAG hashing algorithm (seven) for Load-Balancing IEEE 802.1D Spanning Tree Protocol (max 32 Spanning Trees) IEEE 802.1w Rapid Spanning Tree IEEE 802.1s Multiple Spanning Tree
L2 Services – Multicast	 IGMP v1, v2, v3 snooping support IGMP querier mode support Static multicast filtering (1,000 multicast groups)
L2/L3/L4 Services – QoS	 IPv4/IPv6 L2/L3/L4 QoS: MAC, IP, TCP/UDP ports IEEE 802.1p Class of Service (CoS) DiffServ QoS (RFC 2998) Weighted round robin (WRR) queue technology Strict priority queue technology Ingress rate limit in 1 Kbps increments Ingress and egress traffic WRED (Weighted random early detection) queue management algorithm
L2/L3/L4 Services – Security	 IPv4/IPv6 Access control lists (ACL) L2/L3/L4: MAC, IP, TCP MAC-based source/destination ACL IP submet-based source/destination ACL ACL over VLAN Dynamic ACLs Time ACL 100 ACLs and 16,384 rules Ingress and egress ACL Network storm protection including broadcast multicast and unicast traffic DoS configurable protection End-to-end flow control (stand alone mode - not accross the stack) Service-aware flow control Data Center Mode flow control ICMP throttling Protected ports Port locking MAC filtering Port security DHCP snooping IP Source Guard Dynamic ARP inspection RADIUS (RFC 2865) RADIUS (RFC 2865) Network access control: Captive portals TACACS+ AAA IAS Users LLPF (Link Layer Protocol Filtering) IP Rever Control Filtering IP Contex Configurable conflorering IP Contex Control Filtering) IP Address Conflict Detection

	XSM7224S
IEEE Network Protocols	 IEEE 802.3 Ethernet IEEE 802.3i 10BASE-T IEEE 802.3u 100BASE-T IEEE 802.3ab 1000BASE-T IEEE 802.3ac Gigabit Ethernet 1000BASE-SX/LX IEEE 802.3ac 10-Gigabit Ethernet IEEE 802.3ad Trunking (LACP) IEEE 802.1AB LLDP with ANSI/TIA-1057 (LLDP-MED) IEEE 802.1D Spanning Tree (STP) IEEE 802.1s Multiple Spanning Tree (MSTP) IEEE 802.1w Rapid Spanning Tree (RSTP) IEEE 802.1 Quality of Service IEEE 802.1 V protocol-based VLAN IEEE 802.1 X Radius network access control IEEE 802.3x flow control IEEE 802.1 Qub Priority-Based Flow Control
IETF RFC Standards – System Facilities	 RFC 768 UDP RFC 783 TFTP RFC 791 IP RFC 792 ICMP RFC 793 TCP RFC 793 TCP RFC 826 Ethernet ARP RFC 894 transmission of IP datagrams over Ethernet networks RFC 896 congestion control in IP/TCP networks RFC 951 BOOTP RFC 1321 message-digest algorithm RFC 1321 message-digest algorithm RFC 1321 DHCP client/server RFC 2131 DHCP client/server RFC 2132 DHCP options & BOOTP vendor extensions RFC 2030 Simple Network Time Protocol (SNTP) version 4 for IPv4, IPv6 and OSI RFC 2865 RADIUS Client (both switch and management access) RFC 2866 RADIUS Accounting RFC 2868 RADIUS attributes for Tunnel Protocol support RFC 2869 RADIUS Extensions RFC2869 RADIUS Extensions RFC3164 The BSD Syslog Protocol RFC 3580 802.1X RADIUS usage guidelines (VLAN assignment via RADIUS, dynamic VLAN)
IETF RFC Standards – Switching MIB	 RFC 1213 MIB-II RFC 1493 Bridge MIB RFC 1643 Ethernet-like MIB RFC 2233 The Interfaces Group MIB using SMI v2 RFC 2674 VLAN MIB RFC 2613 SMON MIB RFC 2618 RADIUS Authentication Client MIB RFC 2600 RADIUS Accounting MIB RFC 2620 RADIUS Accounting MIB RFC 2737 Entity MIB version 2 RFC 2819 RMON Groups 1,2,3 & 9 IEEE 802.1X MIB (IEEE 802.1-PAE-MIB 2004 Revision) IEEE 802.1AB – LLDP MIB ANSI/TIA 1057 – LLDP-MED MIB Private Enterprise MIBs supporting switching features
IETF RFC Standards – QOS	 RFC 2474 definition of the Differentiated Services Field (DS Field) in the IPv4 and IPv6 headers RFC 2475 an architecture for differentiated services RFC 2597 Assured Forwarding PHB Group RFC 3246 An Expedited Forwarding PHB (Per-Hop Behavior) RFC 3260 New Terminology and Clarifications for DiffServ RFC 3289 Management Information Base for the Differentiated Services Architecture (read-only) Private MIBs for full configuration of DiffServ, ACL and CoS functionality

	X3M/2245
IETF RFC Standards – Management	 RFC 853 Telnet Option RFC 1155 SM v1 RFC 1157 SNMP RFC 1121 Concise MB Definitions RFC 1137 TMMP 2 RFC 1121 Concise MB Definitions RFC 1137 TMMP 2 RFC 1107 Community-based SNMP v2 RFC 1108 TMTM/2.0 Forms with file upload extensions RFC 1108 Creatistence between SNMP v1 & SNMP v2 RFC 1008 Creatistence between SNMP v1 & SNMP v2 RFC 2205 Transparent Content Negotiation RFC 2225 Remote Variant Selection; RSVA/1.0 State Management
Management	 SNMP v1, v2c, v3 with multiple IP addresses LLDP, LLDP-MED Port mirroring support (many-to-one) Flow-based mirroring Syslog, Event log, Trap log, Email log event, ISDP TFTP, SFTP, HTTP, SCP, or local USB flash for configuration files and firmware upgrades Runtime image download (TFTP) Port description sFlow® Web-based graphic user interface (Prosafe Control Center web GUI) Command Line interface (Industrial Standard CLI: ISCLI) IPv6 management Cable test SSLv3/TLSv1.0 Web security for the GUI Secure Shell (SSHv1, v2) for CLI Telnet sessions for management VLAN Auto-install Admin access control via RADIUS or TACACS+
LEDS	 Per port: Speed, link, activity Per device: Power, fan status, stack ID, Stack master

	XSM7224S	
Physical Specifications	• Dimensions (w x d x h): 440 x 431 x 43 mm (17.3 x 17 x 1.7 in)	
	• Weight: 6.3 kg (13.89 lb)	
Power Consumption	 195.2W maximum 100–240V AC, 50–60 Hz universal input (666.42 Btu/hr) 	
Environmental Specifications	Operating: • Temperature: 32° to 122° F (0° to 50° C) • Humidity: 90% maximum relative humidity, non-condensing • Altitude: 10,000 ft (3,000 m) maximum Storage: • Temperature: - 4° to 158°F (-20° to 70°C) • Humidity: 95% maximum relative humidity, non-condensing • Altitude: 10,000 ft (3,000 m) maximum	
SafetyElectromagnetic Emissions and Immunity	 CE mark, commercial FCC Part 15 Class A, VCCI Class A Class A EN 55022 (CISPR 22) Class A Class A C-Tick EN 50082-1 EN 55024 	
Safety	 CE mark, commercial CSA certified (CSA 22.2 #950) UL listed (UL 1950)/cUL IEC 950/EN 60950 	
Package Contents	 ProSafe® 24-port Stackable 10 Gigabit L2 + Managed Switch (XSM7224S) Power cord Rubber footpads for tabletop installation Rubber caps for the SFP+ sockets Rack-mounting kit Null-modem serial cable (RS-232) with 9-pin connector Resource CD 	
Warranty	 ProSafe Lifetime Warranty* Next business day onsite hardware replacement support, 3 years (included)** 	
Modules & Accessories	 AGM731F 1000BASE-SX SFP GBIC AGM732F 1000BASE-LX SFP GBIC AGM734 1000BASE-T RJ45 SFP GBIC AXC753 3m SFP+ to XFP Direct Attach Cable AXC761 1m SFP+ Direct Attach Cable AXC763 3m SFP+ Direct Attach Cable AXM761 10GBASE-SR SFP+ GBIC AXM762 10GBASE-LR SFP+ GBIC AXM763 10GBASE-LRM SFP+ GBIC (Long Reach Multimode) APS300W ProSafe Auxiliary Power Supply AFT200 ProSafe Auxiliary Fan Tray 	
Ordering Information	Americas: XSM7224S-100NAS Europe: XSM7224S-100EUS Asia: XSM7224S-100AJS	
ProSupport Service Packs	OnCall 24x7, Category 4: PMB0334 XPressHW, Category 4: PRR0334-100 (Australia only)	
Layer 3 Upgrade License	• All regions * XSM7224L-10000S (See details Page 13)	

XSM7224S + XSM7224L

ADDITIONAL TECHNICAL SPECIFICATIONS,	WITH LAYER 3 LICENSE UPGRADE
L3 Services – Routing	 IPv6 Static Routing (64 IPv6 routes) IPv4/IPv6 unicast dynamic routing RIP v1/v2 (IPv4) OSPF v2/v3 (IPv4) OSPFv3 (IPv6) Maximum OSPF LSAs (v2: 18536, v3: 9416) OSPF equal-cost multi-path (4 - ECMP routes) NSF OSPF Graceful Restart (RFC 3623) VRRP 64 instances IPv6 tunnel support ICMPv6
L3 Services – DHCP	 IPv6 DHCP server (1,024 clients and 160 delegated prefix) IPv6 DHCP/ BOOTP Relay DNSv6 support
L3 Services - Multicast	 IPv4/IPv6 multicast streams routing between VLANs, subnets or different networks IPv4/IPv6 PIM-SM (sparse mode) IPv4/IPv6 PIM-DM (dense mode) Distance Vector Multicast Routing Protocol (DVMRP) 1,024 IP Multicast Groups Neighbor discovery
L2 Services – Multicast	 IPv6: MLD v1, v2 snooping support MLD proxy
IETF RFC Standards – IPv4 Routing	 RFC 1027 Using ARP to implement transparent subnet gateways (Proxy ARP) RFC 1256 ICMP Router Discovery Messages RFC 1765 OSPF Database Overflow RFC 1812 Requirements for IP Version 4 Routers RFC 2082 RIP-2 MD5 Authentication RFC 2131 DHCP relay RFC 2328 OSPF Version 2 RFC 2370 The OSPF Opaque LSA Option RFC 2453 RIP v2 RFC 3046 DHCP Relay Agent Information Option RFC 3101 The OSPF "Not So Stubby Area" (NSSA) Option RFC 3137 OSPF Stub Router Advertisement RFC 3623 NSF OSPF Graceful Restart (Nonstop forwarding) RFC 3768 VRRP – Virtual Router Redundancy Protocol Route Redistribution across RIP, OSPF and BGP VLAN routing
IETF RFC Standards – IPv4 Routing MIB	 RFC 1724 RIP v2 MIB Extension RFC 1850 OSPF MIB RFC 2096 IP Forwarding Table MIB RFC 2787 VRRP MIB Private Enterprise MIB supporting routing features
IETF RFC Standards – Multicast	 RFC 1112 Host Extensions for IP Multicasting RFC 2236 Internet Group Management Protocol, Version 2 RFC 2365 Administratively Scoped IP Multicast RFC 2710 Multicast Listener Discovery (MLD) for IPv6 RFC 3376 Internet Group Management Protocol, Version 3 RFC 3810 Multicast Listener Discovery Version 2 (MLDv2) for IPv6 RFC 3973 Protocol Independent Multicast - dense mode (PIM-DM) RFC 4601 Protocol Independent Multicast - sparse mode (PIM-SM) Draft-ietf-idmr-dvmrp-v3-10 Distance Vector Multicast Routing Protocol Draft-ietf-magma-igmp-proxy-06 IGMP/MLD-based Multicast Forwarding ("IGMP/MLD Proxying") Draft-ietf-magma-igmpv3-and-routing-05 IGMPv3/MLDv2 and Multicast Routing Protocol Interaction Draft-ietf-pim-sm-bsr-05 Bootstrap Router (BSR) Mechanism for PIM

XSM7224S + XSM7224L

IETF RFC Standards – Multicast MIB	RFC 2932 IPv4 Multicast Routing MIB
	RFC 5060 Protocol Independent Multicast MIB
	Draft-ietf-idmr-dvmrp-mib-11 Distance-Vector Multicast Routing Protocol MIB
	Draft-ietf-magma-mgmd-mib-05 Multicast Group Membership Discovery MIB
	Draft-ietf-pim-bsr-mib-06 – PIM Bootstrap Router MIB
	Private Enterprise MIB supporting Multicast features
IETF RFC Standards – IPv6 Routing	• RFC 1981 – Path MTU for IPv6
	RFC 2460 – IPv6 Protocol Specification
	RFC 2461 – Neighbor Discovery
	RFC 2462 – Stateless Auto configuration
	RFC 2464 – IPv6 over Ethernet
	RFC 2711 – IPv6 Router Alert
	• RFC 2740 – OSPFv3
	RFC 3056 – Connection of IPv6 Domains via IPv4 Clouds
	RFC 3315 – DHCPv6 (stateless + relay)
	RFC 3484 – Default Address Selection for IPv6
	RFC 3493 – Basic Socket Interface for IPv6
	RFC 3542 – Advanced Sockets API for IPv6
	RFC 3587 – IPv6 Global Unicast Address Format
	RFC 3736 – Stateless DHCPv6
	RFC 4213 – Basic Transition Mechanisms for IPv6
	RFC 4291 - Addressing Architecture for IPv6
	• RFC 4443 – ICMPv6
IETF RFC Standards – IPv6 Routing MIB	• RFC 2465 – IPv6 MIB
	• RFC 2466 – ICMPv6 MIB

NETGEAR[®]

350 E. Plumeria Drive San Jose, CA 95134-1911 USA 1-888-NETGEAR (638-4327) E-mail: info@NETGEAR.com www.NETGEAR.com © 2011 NETGEAR, Inc. NETGEAR, the NETGEAR Logo, Connect with Innovation, ProSafe, NETGEAR Green and Smart Wizard are trademarks and/or registered trademarks of NETGEAR, Inc. and/or subsidiaries in the United States and/or other countries. Mac and the Mac logo are trademarks of Apple, Inc., registered in the U.S. and other countries. Other brand names mentioned herein are for identification purposes only and may be trademarks of their respective holder (s). Information is subject to change without notice. All rights reserved.

*Basic technical support provided for 90 days from date of purchase.

** See http://onsite.netgear.com for coverage, availability and terms and conditions.