

Data Sheet

Cisco CWDM GBIC and SFP Solution

OVERVIEW

The Cisco® Coarse Wavelength-Division Multiplexing (CWDM) Gigabit Interface Converter (GBIC)/Small Form-Factor Pluggable (SFP) solution allows enterprise companies and service providers to provide scalable and easy-to-deploy Gigabit Ethernet and Fibre Channel services in their networks. The product set helps enable the flexible design of highly available, multiservice networks.

The Cisco CWDM GBIC/SFP solution is a convenient and cost-effective solution for the adoption of Gigabit Ethernet and Fibre Channel in campus, data-center, and metropolitan-area access networks.

The Cisco CWDM GBIC/SFP solution has two main components (Figure 1): a set of eight different pluggable transceivers (Cisco CWDM GBICs and Cisco CWDM SFPs), and a set of different Cisco CWDM passive multiplexer/demultiplexer or optical add/drop multiplexers (OADMs). A Cisco CWDM chassis enables rack-mounting up to two of the Cisco CWDM passives. Both the transceivers and the passive multiplexers are compliant with the ITU-T G.694.2 standard defined CWDM grid.

Figure 1. Cisco CWDM GBIC/SFP Solution



KEY FEATURES AND BENEFITS

Scalability

The Cisco CWDM GBIC/SFP solution helps enable the transport of up to eight channels (Gigabit Ethernet or Fibre Channel) over single-mode fiber strands.

Easy Deployment and Flexible Implementation

The Cisco CWDM GBIC (and Cisco CWDM SFP) fits into a standard GBIC (and SFP) port supporting the IEEE 802.3z standard on the supported Cisco Systems® platforms. The Cisco CWDM OADM is passive and requires no power. Neither the Cisco CWDM GBIC (nor Cisco CWDM SFP) nor the Cisco CWDM passives requires configuration.

The Cisco CWDM GBIC/SFP solution allows for a variety of network configurations—from multichannel point-to-point to hub and meshed-ring configurations.

High Availability

The Cisco CWDM GBIC/SFP solution takes advantage of a multichannel architecture and the inherent protection of ring architectures. The solution helps enable:

- Use of Layer 2 and Layer 3 redundancy and failover mechanisms at the channel endpoints (Cisco CWDM GBIC/SFP) to build highly available links
- Use of two-path link configurations in a ring architecture to provide protection from fiber cuts

Investment Protection

The Cisco CWDM GBIC/SFP solution helps enable enterprises and service providers to increase the bandwidth of an existing Gigabit Ethernet optical infrastructure without adding new fiber strands. The solution can be used in parallel with other Cisco GBIC and SFP devices on the same platform.

DEPLOYMENT SCENARIOS

Point-to-Point Configuration

In a point-to-point configuration (Figure 2), two endpoints are directly connected through a fiber link. The Cisco CWDM GBIC/SFP solution helps enable customers to add or drop as many as eight channels (Gigabit Ethernet or Fibre Channel) into a pair of single-mode fiber strands. As a result, the need for additional fiber is minimized. Redundant point-to-point links are possible by adding or dropping redundant channels into a second pair of single-mode fiber strands.

A single fiber point-to-point configuration also is possible (Figure 3). By using different wavelengths to transmit and receive signals, as many as four channels can be transported over a single fiber strand.

The main applications for the architecture are enterprise campus links and service provider point-of-presence (POP) or hub interconnects across a metropolitan (metro) area.

Figure 2. Point-to-Point Architecture (Dual-Fiber Link)

Campus or POP Interconnect

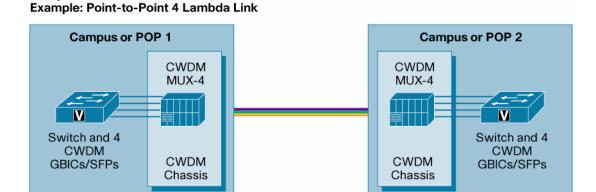
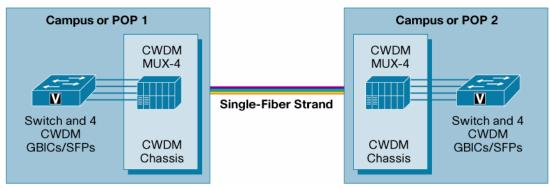


Figure 3. Point-to-Point Architecture (Single-Fiber Link)

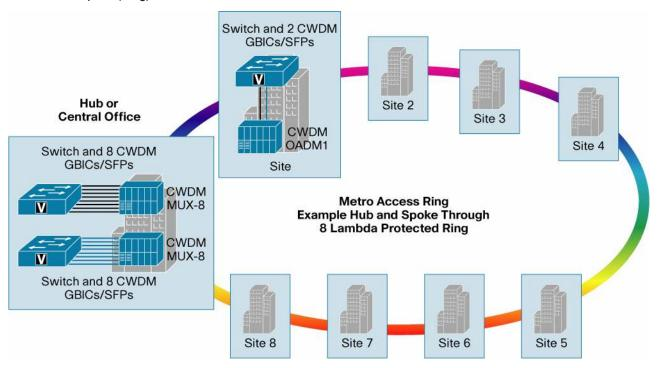
Campus or POP Interconnect Example: Point-to-Point 4 Lambda Link



Hub-and-Spoke (Ring) Configuration

In a hub-and-spoke configuration (Figure 4), multiple nodes (spokes) are connected with a hub location through a ring of single-mode fiber. Each hub-node connection can consist of a single or multiple channels. Protection from fiber cuts in the ring is achieved by connecting the hub and nodes through both directions of the optical ring. Service provider metro access rings are the main applications for this architecture.

Figure 4. Hub-and-Spoke (Ring) Architecture



Mesh (Ring) Configuration

Mesh deployments are a combination of hub-and-spoke and point-to-point or even multiple point-to-point connections in parallel on the same optical link. Deployment of the maximum eight wavelengths allows for different combinations of these scenarios.

TECHNICAL SPECIFICATIONS

Cisco CWDM GBICs

The Cisco CWDM GBIC (Figure 5) is a hot-swappable input/output device that plugs into an 802.3z standards-compliant GBIC port or slot of a Cisco switch or router, linking the port with the fiber-optic network.

Figure 5. Cisco CWDM GBICs



Performance

- 1.25 Gbps full-duplex links
- Optical link budget of 30 decibels (dB)

Platform Support

The Cisco CWDM GBICs are supported across a variety of Cisco switches, routers, and optical transport devices. For more details, refer to the document Cisco CWDM GBIC Compatibility Matrix.

Connectors and Cabling

• Equipment: Standard GBIC interface

• Network: Dual SC/PC connector

Note: Only connections with patch cords with PC or UPC connectors are supported. Patch cords with APC connectors are not supported.

Environmental Conditions and Power Requirements

The operating temperature range is between 32 and $122^{\circ}F$ (0 and $50^{\circ}C$); storage temperature range is between -40 and $185^{\circ}F$ (-40 and $85^{\circ}C$). Table 1 provides the electrical power interface details, and Table 2 describes optical parameters.

Table 1. Electrical Power Interface Data

Parameter	Symbol	Minimum	Typical	Maximum	Units
Supply Current	Is		280	350	mA
Maximum Voltage	Vmax			6	V
Surge Current	ISurge			400	mA
Input Voltage	Vcc	4.75	5	5.25	V

Optical Specifications

Table 2. Optical Parameters

Parameter	Symbol	Minimum	Typical	Maximum	Units	Notes and Conditions
Transmitter Center Wavelength	wavelength _c	(x-4)		(x + 7)	nm	Available center wavelengths are 1470, 1490, 1510, 1530, 1550, 1570, 1590, and 1610 nm
Side-Mode Suppression Ratio	SMSR	30			dB	
Transmitter Optical Output Power	P _{out}	+1.0	+3.0	+5.0	dBm	Average power coupled into single-mode fiber
Receiver Optical Input Power (Bit error rate [BER] <10–12 with pseudorandom bit sequence [PRBS] 2–7–1)	P _{in}	-29.0	-33.0	-7.0	dBm	@ 1.25 Gbps, 140 € (60°C) case temperature
Optical Input Wavelength	wavelength _{in}	1450		1620	nm	
Transmitter Extinction Ratio	OMI	9			dB	
Dispersion Penalty at 100 km				3	dB	@ 1.25 Gbps

Note: Parameters are specified over temperature and at end of life unless otherwise noted.

Note: When shorter distances of single-mode fiber are used, it may be necessary to insert an inline optical attenuator in the link to avoid overloading the receiver:

Warranty

- Standard warranty: 90 days
- Extended warranty (option): Cisco CWDM GBICs can be covered through a Cisco SMARTnet® support contract for the Cisco switch or router chassis

Ordering Information

Refer to Table 3 for details about ordering Cisco CWDM GBICs.

Table 3. Cisco CWDM GBIC Product Information

Product Number	Description	Color
CWDM-GBIC-1470=	Cisco 1000BASE-CWDM GBIC, 1470 nm	Gray
CWDM-GBIC-1490=	Cisco 1000BASE-CWDM GBIC, 1490 nm	Violet
CWDM-GBIC-1510=	Cisco 1000BASE-CWDM GBIC, 1510 nm	Blue
CWDM-GBIC-1530=	Cisco 1000BASE-CWDM GBIC, 1530 nm	Green
CWDM-GBIC-1550=	Cisco 1000BASE-CWDM GBIC, 1550 nm	Yellow
CWDM-GBIC-1570=	Cisco 1000BASE-CWDM GBIC, 1570 nm	Orange
CWDM-GBIC-1590=	Cisco 1000BASE-CWDM GBIC, 1590 nm	Red
CWDM-GBIC-1610=	Cisco 1000BASE-CWDM GBIC, 1610 nm	Brown
CWDM-8GBIC-SET1=	Set of four pairs of Cisco 1000BASE-CWDM GBICs	2 gray, blue, yellow, or red
CWDM-8GBIC-SET2=	Set of four pairs of Cisco 1000BASE-CWDM GBICs	2 violet, green, orange, or brown

Regulatory and Standards Compliance

- Compatible with 1000BASE-X standard as specified in IEEE 802.3z
- Safety: Laser Class I 21CFR1040

Cisco CWDM SFPs

A Cisco CWDM SFP (Figure 6) is a hot-swappable input/output device that plugs into an SFP port or slot of a Cisco switch or router, linking the port with the fiber-optic network.

The Cisco CWDM SFPs are multirate parts that support both Gigabit Ethernet and Fibre Channel (1 gigabit and 2 gigabit).

Figure 6. Cisco CWDM SFPs



Performance

- Gigabit Ethernet 1.25 Gbps full-duplex links with an optical link budget of 29 dB
- Fibre Channel 1.06 and 2.12 Gbps full-duplex links with an optical link budget of 28 dB

Platform Support

The Cisco CWDM SFPs are supported across a variety of Cisco switches, routers, and optical transport devices. For more details, refer to the document Cisco CWDM SFP Compatibility Matrix.

Connectors and Cabling

- Equipment: Standard SFP interface
- Network: Dual LC/PC connector

Note: Only connections with patch cords with PC or UPC connectors are supported. Patch cords with APC connectors are not supported.

Environmental Conditions and Power Requirements

- Operating temperature range: 32 to 122°F (0 to 50°C)
- Storage temperature range: -40 to 185°F (-40 to 85°C)

Table 4 describes the electrical power interface details, and Table 5 describes optical parameters.

Table 4. Electrical Power Interface Data

Parameter	Symbol	Minimum	Typical	Maximum	Units
Supply Current	Is		220	300	mA
Surge Current	ISurge			+30	mA
Input Voltage	Vmax	3.1	3.3	3.6	V

Table 5. Optical Parameters

Parameter	Symbol	Minimum	Typical	Maximum	Units	Notes and Conditions
Transmitter Center Wavelength	wavelength _c	(x-4)		(x + 7)	nm	Available center wavelengths are 1470, 1490, 1510, 1530, 1550, 1570, 1590, and 1610 nm
Side-Mode Suppression Ratio	SMSR	30			dB	
Transmitter Optical Output Power	P _{out}	0		5.0	dBm	Average power coupled into single-mode fiber
Receiver Optical Input Power (BER <10–12 with PRBS 2–7—1)	P _{in}	-28.0		-7.0	dBm	@ 2.12 Gbps, 140年 (60℃) case temperature
Receiver Optical Input Power (BER <10–12 with PRBS 2–7—1)	P _{in}	-29.0		-7.0	dBm	@ 1.25 Gbps, 140℉ (60℃) case temperature
Receiver Optical Input Wavelength	wavelength _{in}	1450		1620	nm	
Transmitter Extinction Ratio	OMI	9			dB	
Dispersion Penalty at 100 km				3	dB	@ 2.12 Gbps
Dispersion Penalty at 100 km				2	dB	@ 1.25 Gbps

Note: Parameters are specified over temperature and at end of life unless otherwise noted.

Note: When shorter distances of single-mode fiber are used, it may be necessary to insert an inline optical attenuator in the link to avoid overloading the receiver.

Warranty

- Standard warranty: 90 days
- Extended warranty (option): Available under a Cisco SMARTnet support contract for the Cisco switch or router chassis

Ordering Information

Refer to Table 6 for details about ordering Cisco CWDM SFPs.

Table 6. Cisco CWDM SFP Product Information

Product Number	Description	Color
CWDM-SFP-1470=	Cisco CWDM 1470-nm SFP; Gigabit Ethernet and 1 and 2 Gb Fibre Channel	Gray
CWDM-SFP-1490=	Cisco CWDM 1490-nm SFP; Gigabit Ethernet and 1 and 2 Gb Fibre Channel	Violet

Product Number	Description	Color
CWDM-SFP-1510=	Cisco CWDM 1510-nm SFP; Gigabit Ethernet and 1 and 2 Gb Fibre Channel	Blue
CWDM-SFP-1530=	Cisco CWDM 1530-nm SFP; Gigabit Ethernet and 1 and 2-Gb Fibre Channel	Green
CWDM-SFP-1550=	Cisco CWDM 1550-nm SFP; Gigabit Ethernet and 1 and 2 Gb Fibre Channel	Yellow
CWDM-SFP-1570=	Cisco CWDM 1570-nm SFP; Gigabit Ethernet and 1 and 2 Gb Fibre Channel	Orange
CWDM-SFP-1590=	Cisco CWDM 1590-nm SFP; Gigabit Ethernet and 1 and 2 Gb Fibre Channel	Red
CWDM-SFP-1610=	Cisco CWDM 1610-nm SFP; Gigabit Ethernet and 1 and 2 Gb Fibre Channel	Brown

Regulatory and Standards Compliance

- Compliant with the ITU-T G.694.2 CWDM grid
- Compatible with 1000BASE-X standard as specified in IEEE 802.3z
- Compatible with Fibre Channel Draft Physical Interface Specification (FC-PI 10.0)
- Safety: Laser Class I 21CFR1040

ORDERING INFORMATION

To place an order, visit the Cisco Ordering Home Page.

SERVICE AND SUPPORT

Cisco offers a wide range of services programs to accelerate customer success. These innovative services programs are delivered through a unique combination of people, processes, tools, and partners, resulting in high levels of customer satisfaction. Cisco services help you protect your network investment, optimize network operations, and prepare your network for new applications to extend network intelligence and the power of your business. For more information about Cisco Services, refer to <u>Cisco Technical Support Services</u> or <u>Cisco Advanced Services</u>.

FOR MORE INFORMATION

For more information about the Cisco CWDM products, visit

http://www.cisco.com/en/US/products/hw/modules/ps4999/products_data_sheet09186a00801a557c.html or contact your local Cisco account representative.



Corporate Headquarters

Cisco Systems, Inc. 170 West Tasman Drive San Jose, CA 95134-1706 USA www.cisco.com

Tel: 408 526-4000

800 553-NETS (6387) Fax: 408 526-4100 **European Headquarters**

Cisco Systems International BV Haarlerbergpark Haarlerbergweg 13-19 1101 CH Amsterdam The Netherlands www-europe.cisco.com

Tel: 31 0 20 357 1000 Fax: 31 0 20 357 1100

Americas Headquarters

Cisco Systems, Inc. 170 West Tasman Drive San Jose, CA 95134-1706 USA

www.cisco.com Tel: 408 526-7660

Fax: 408 527-0883

Asia Pacific Headquarters

Cisco Systems, Inc. 168 Robinson Road #28-01 Capital Tower Singapore 068912 www.cisco.com Tel: +65 6317 7777

Fax: +65 6317 7799

Cisco Systems has more than 200 offices in the following countries and regions. Addresses, phone numbers, and fax numbers are listed on the Cisco Website at www.cisco.com/go/offices.

Argentina • Australia • Austria • Belgium • Brazil • Bulgaria • Canada • Chile • China PRC • Colombia • Costa Rica • Croatia • Cyprus Czech Republic • Denmark • Dubai, UAE • Finland • France • Germany • Greece • Hong Kong SAR • Hungary • India • Indonesia • Ireland • Israel Italy • Japan • Korea • Luxembourg • Malaysia • Mexico • The Netherlands • New Zealand • Norway • Peru • Philippines • Poland • Portugal Puerto Rico • Romania • Russia • Saudi Arabia • Scotland • Singapore • Slovakia • Slovenia • South Africa • Spain • Sweden • Switzerland • Taiwan Thailand • Turkey • Ukraine • United Kingdom • United States • Venezuela • Vietnam • Zimbabwe

Copyright © 2005 Cisco Systems, Inc. All rights reserved. CCSP, CCVP, the Cisco Square Bridge logo, Follow Me Browsing, and StackWise are trademarks of Cisco Systems, Inc.; Changing the Way We Work, Live, Play, and Learn, and iQuick Study are service marks of Cisco Systems, Inc.; and Access Registrar, Aironet, ASIST, BPX, Catalyst, CCDA, CCDP, CCIE, CCIP, CCNA, CCNP, Cisco, the Cisco Certified Internetwork Expert logo, Cisco IOS, Cisco Press, Cisco Systems, Cisco Systems Capital, the Cisco Systems logo, Cisco Unity, Empowering the Internet Generation, Enterprise/Solver, EtherChannel, EtherFast, EtherSwitch, Fast Step, FormShare, GigaDrive, GigaStack, HomeLink, Internet Quotient, IOS, IP/TV, iQ Expertise, the iQ logo, iQ Net Readiness Scorecard, LightStream, Linksys, MeetingPlace, MGX, the Networkers logo, Networking Academy, Network Registrar, Packet, PIX, Post-Routing, Pre-Routing, Pro-Connect, RateMUX, ScriptShare, SlideCast, SMARTnet, StrataView Plus, TeleRouter, The Fastest Way to Increase Your Internet Quotient, and TransPath are registered trademarks of Cisco Systems. Inc. and/or its affiliates in the United States and certain other countries.

All other trademarks mentioned in this document or Website are the property of their respective owners. The use of the word partner does not imply a partnership relationship between Cisco and any other company. (0502R)

205229.G_ETMG_KR_12.05

Printed in the USA